

CLASS - 1V COMPUTER

SEV-2

YEAR 2022-23



INDEX

SR.NO	SUBJECT	PAGES
1	Ch- 6 Introduction to Microsoft PowerPoint (October)	Pg.no: - 55
2	Ch- 7 Programming with LOGO {October}	Pg.no: - 71
3	Ch- 8 Working with Scratch { November}	Pg.no: - 85
4	Ch- 9 The Internet {December}	Pg.no: - 100
5	Revision (Model Test paper 2 solve)	Pg.no: - 112
6	Revision SA- 2 Exam Prepar	rations

CH-6

INTRODUCTION TO MICROSOFT POWERPOINT 2016

Neywords		Keywords
-----------------	--	----------

- 1. Presentation A collection of slides created using a presentation software.
- 2. **Slide** An individual page of a presentation.
- 3. **Multimedia** Consisting of text, picture, audio and video.
- 4. Placeholder A rectangular box that can contains title and body text or objects such as picture tables, charts etc.

EXERCISE CORNER

A. Tick (\checkmark) the correct answer	r: -	
1. A dotted rectangular box	on a slide is called?	
a. textbox	b. <u>Placeholder</u>	ccontainer
2. On opening a blank preser	ntation in Microsoft PowerPoi	<mark>int, th</mark> e default slide that appears
called?		
a. <u>title slide</u>	b. title and content slide	c. section header slide
3. Which of the following is	not a presentation software?	
a. Open Office Impress	b. Slide Dog	c. <u>macOS</u>
4. To add a new slide in your	r presentation, you click?	
a. Home → New Slide	b. Slide →Home	c. Home → Slide show
5. Which of the following is	a keyboard shortcut to run sli	ide show?

b. F8 B. Fill in the blanks. Compare your answers with your classmates' answers: -

Transitions to rotate hard disk backstage view slide

- 1. A <u>slide</u> is an individual page of a presentation..
- 2. The visual movements of slides are called **transition**.
- 3. On clicking the file tab, a full screen File menu appears. It is known also known as **backstage**.

c. F5

- 4. To rotate a picture, you drag to <u>rotate</u> the handle.
- 5. The 'picture' option allows you to insert a picture from your computer hard disk.

C. State 'True' or 'False':-

a. F6

1. Notes pane helps to add notes to each slide separetly. TRUE 2. You click inside the placeholder to type in it. TRUE 3. To insert a new slide in a presentation, we first click the 'insert' tab
4. The Pictures option is available in the 'Design' tab.

5. Slide transition effects are present on the Transitions ribbon.

FALSE

TRUE

D. Write keyboard shortcuts for the following:

E) Short answer questions:-

1. What is a presentation?

Ans:- A presentation is a means of communication, it provides an easy understanding of the topics.

2. What is a slide?

Ans:- A slide is a page just like a page in the notebook, in which one can add text, picture, tables, etc.

3. Define a placeholder.

Ans: - a. Notes pane – Notes pane helps to add notes to each slide separately.

- b. Slides pane The slides pane holds thumbnails of slide.
- c. Ribbon A ribbon holds a set of commands and features available in Microsoft

 Power Point
- 4. How do you add text to a slide?

Ans: - A dotted rectangular box that can contain title and body text or objects such as pictures, tables, charts, etc is called Placeholder.

5. How do you add text to a slide?

Ans: - To add text onto a slide, click inside a placeholder. Notice the cursor, follow it and typing your text.

6. Which ribbon provides options to insert pictures in your presentation?

Ans: - Insert Ribbon.

7. What is slide transition?

Ans: - The visual movements of slides are called slide transition.

8. Give names of any two-presentation software.

Ans:- Microsoft PowerPoint, Open Office Impress.

- F) Long answer questions:
 - 1. What is Microsoft PowerPoint? Describe steps to launch PowerPoint and start with an empty presentation.

Ans: - Microsoft PowerPoint is truly the most widespread presentation software. It enables you create your own presentation with full support of multimedia elements such as text, picture, audio and video.

Steps to launch Microsoft PowerPoint are:

- i. Click the Start button.
- ii. Click the All apps.
- iii. Click the Microsoft Office.
- iv. Click the Microsoft PowerPoint.
- 2. What is slide transition? Write steps to apply slide transition in PowerPoint.

Ans:- Slide Transitions are the visual movements of slides that you see when one slide changes to another in the slide show view.

To apply slide transitions, follow these steps:

- i. Select the slide on which you want to apply transition.
- ii. Click on the Transitions tab and locate the Transition to this Slide group.
- iii. Click the drop- down arrow and select any one of your choice by clicking on it to apply on slide.
- 3. How do you insert a picture in your presentation from computer hard disk?
- Ans: The steps to insert an image from your computer hard disk drive are as follows:
 - i. Go to the place where you want to add a picture.
 - ii. Click the Insert tab and select Pictures option in Images group.
 - iii. The Insert Pictures dialog box appears. Locate your picture in left pane and select its name in the right pane.
 - iv. Click the Insert button. The selected picture appears on the slide.
- 4. Write the steps to save a presentation.
 - Ans: It is important to save your work to avoid loss of data because of any hardware or power failure.

The steps to save a presentation are as follows:

- <u>i. Click the File -> Save -> Browse. The Save as dialog box appears, if you are saving a file first time.</u>
- <u>ii. Choose the location</u>, enter the name for the file in the file name box and click the Save button.

The Microsoft PowerPoint saves the file name with .pptx extension.

Activty

- Create a presentation on any one topics: -
 - 1. Prime Minister of India

2. Computers in everyday life

For example

- a. Create a presentation on any one topic and make the first slide a bit more innovative.
- b. Take one slide and add topic related picture and write about few lines.
- c. Use transition effects and save your file and print first slide and paste it in your notebook

Worksheet - 3 (Based on chapters 5 and 6)

A. Write the use of following keyboard shortcuts in word and PowerPoint applications.

1. Ctrl + X Cut

2. Ctrl + A Select all

3. Ctrl + Y Redo an undo action

4. Ctrl + Z Undo an action

5. Ctrl + V Paste

B. Encircle Word and Microsoft PowerPoint interface components in the given maze with the help of given clues.

P	R	E	S	E	N	Т	Α	Т	1	0	N
Y	Ĺ	N	0	Т	E	S	P	Α	N	E	м
R	T	A	w	⟨R∖	Р	Y	z	G	0	Q	D
Α	1	D	C	Т	E	E	D	0	Р	S	v
В	Т	т	G	E	D	(I)	< <u>c</u>	T	_L	×	R
L	L	N	\ \ \ \		(H)	$\langle \hat{\mathbf{v}} \rangle$	$\langle \dot{\varsigma} \rangle$		D	1	L
L	E	×	L		M	$\langle \diamond \rangle$	⟨D⟩	$\langle R \rangle$	В	м	×
	В	S	D	E	N	E	$\langle \rangle$	В	D	Q	N
R	A	à	N	D	S	В	0	0	_ J	D	L
c	R	T	R	H	ĸ	N	L	M	E	В	J
s	w	ı	0	Т	×	G	Y	N	L	R	к
В	R	W	R	J	L	D	N	Т	к	P	J

1. A collections of slides. **Presentation**

2.It holds different commands that are organized in groups. Files

3.It shows preview of your slides in Microsoft PowerPoint.

Slideshow

4.A pane that holds speaker's notes **Notes Pane**

5.A word file **Document**

6.It helps to scroll your presentation or document. Scroll bar

7.An individual page of your presentation Slide

8.It allows you to set margins of a document or slides. Ruler

9.A dotted rectangular box on a Microsoft Powepoint slide that contains objects. Placeholder

10. It displays name of the document <u>Title bar</u>

CH-7 PROGRAMMING WITH LOGO

- > Keywords: -
 - 1. MSW LOGO: Stands for Microsoft Windows Language of Graphic Oriented.
 - 2. **Primitives:** Instructions or commands to move the turtle.
 - 3. **Turtle's home:** The centre of the screen
 - 4. Turtle's head: Pointed top of the turtle.
 - 5. **Turtle's tail:** Bottom part of the turtle.

3. A decagon of side 60

EXERCISES CORNER

- N 100 - 11/1 - 1		
A. Tick (/) the correct answ	er: -	
	g you to set the color of turtle's pe	en?
a. SETPC	b. SETFC	c. SETSC
	es you to change background colo	or of the main screen?
a. FENCE	b. SETFLOODCOLOR	c. <u>SETSCREENCOLOI</u>
3. Which command is us	ed to set color which is to be filled	
a. <u>SETFLOODCOLO</u>	R b. WRAP	c. SETSCREENCOLOR
4. Which command creat	es a fence around the screen?	
a. WRAP	b <mark>. WALL</mark>	c. FENCE
5. Which command conv	erts turtle's pen into an eraser?	
a. <u>PE</u>	b. PD	c. PU
B. Write short form of the	given commands.	
1. HIDETURTLE	<u>HT</u>	
2. CLEARSCREEN	<u>CS</u>	
3. CLEARTEXT	CT	
4. PENDOWN	<u>PD</u>	
5. PENERASER	<u>PE</u>	
C. Unscramble the logo con	nmands.	
1. FROAWDR	FORWA	<u>ARD</u>
2. SECOLPENORT	SETPEN	COLOR
3. REAETP	<u>REPEA</u>	<u>r</u>
4. EFTLOOOODCLRS	SETFLO	OODCOLOR
5. EENCF	FENCE	
_	ids to draw following using the l	— — — — — — — — — — — — — — — — — — —
1. A circle	REPEAT	Γ 360 [FD1 RT1]
2. A triangle	<u>REPEA</u>	Γ 3 [FD 300 RT 120]

REPEAT 10 [FD 100 RT 36]

4. An arc

ARC 180 50

5. A rectangle of side 30

FD 300 RT 90 FD 150 RT 90

E. Short answer questions: -

- 1. What is LOGO?
- → The LOGO stands for Language Oriented Graphic Oriented. In Logo, by writing codes you can draw objects, and perform calculations.
- 2. What is the turtle in LOGO?
- → The main screen window holds a triangle, called turtle. The turtle moves according to the LOGO commands.
- 3. Write the use of the main screen?
- → The main screen of LOGO is called Turtle's area. With the help of LOGO commands we can move the turtle and draw various objects on main screen.
- 4. Write the use of the Execute button.
- → Execute command button is used to execute the commands that you write in the command input box .
- 5. Give primitives used to lift the turtle's pen up and to put down the pen.
 - → <u>Primitive for the turtle's pen up PENUP or PU</u>

 <u>Primitive for the turtle's pen down PENDOWN or PD</u>
- 6. What is the REPEAT command?
- → The REPEAT primitive command allows us to give instruction in one line instead of giving in multiple lines.

F. Long answer questions:-

1. Distinguish between CLEAN and CLEARSCREEN commands?

Ans: 1. CLEARSCREEN (CS)	The CS primitive clears the main screen and brings the turtle back to it	ts
home (center of the	screen.	

Example: CS ←

CLEAN

The CLEAN primitive clears the main screen but does not send the turtle back to its home. It stays wherever it was.

2. How do you fill colour in a shape? Describe.

Ans:-The Fill primitive fills colour which is defined by the SETFLOODCOLOR primitive in a closed shape. You must go inside the shape to use FILL primitive.

Command: FILL ←

Example: REPEAT 4 [FD 100 RT 90]

ΡU

FD 50

RT 90

FD 50

SETFLOODCOLOR [255 0 0]

FILL

3. What is the use of SETFLOODCOLOR primitive? Explain using examples.

Ans :-The SETFLOODCOLOR primitive is used to set a colour which is to be filled in a closed shape.

By default, turtle draws with black pen. You can change colour of the turtle's pen by using the SETPENCOLOR primitives.

Command: SETFLOODCOLOR [COLOR CODE] ←

Example: SETFLOODCOLOR [255 0 0]

4. Distinguish between FENCE and WRAP commands.

Ans: -FENCE Primitive The FENCE primitive creates a fence around the screen so that the turtle cannot go beyond the screen.

Command: FENCE ←

Example: FENCE

FD 600

WRAP Primitive

The WRAP primitive allows the turtle to appear on the other end of the screen, once the edge is reached.

Command: WRAP←

Example: WRAP

RT 90 FD 600

5.Compare HT and ST commands.

Ans:-HIDETURTLE (HT)

The HT primitive makes the turtle invisible from screen.

Example: HT ←

SHOW TURTLE (ST)

The ST primitive makes the turtle visible, if it is invisible.

Example: ST

BRAIN TEASER

> Identify the mistakes in the given LOGO commands. Rewrite them correctly.

1. Fd 100 RR 20 - <u>FD 100 RT 20</u>

2. HT 56 - <u>HT</u>

3. PU 30 - <u>PU FD 50</u>

4. SETFILL - <u>SETELOODCOLOR</u>

CH-8 WORKING WITH SCRATCH

Keywords: - 1. Sprite: Any object on the stage of scratch.
2. Stage: The area in Scratch where you see the output of the program on execution.
3. Blocks description area: The ten categories of color-coded blocks that used to create programs in
Scratch.
4. Scripts area: The area in Scratch where you add the blocks of the Scripts Area.
5. Scripts area: The area in Scratch where you stack blocks to perform action on the Stage
6. Costume: A visual image of the sprite.
7. Blocks : Prewritten codes
EXERCISES CORNER
A. Tick (✓) the correct answer: - 1. A small graphic that performs actions according to your instructions on the stage is called:
a. Sprite b. Costume c. Turtle
2. Which of the following windows is used to create and sprites and costumes?
a <u>. Paint Editor</u> b. Drawing c. Canvas Editor
3. Constume are used to create
a <u>. illusion of movement</u> b. frames c. none of these
4. Which of the following buttons do you click to add a new sprite?
a. <u>A</u> b. <u>4</u> c. <u>X</u>
5. Which of the following do you use to grow a spirite?
a. K c. 🔊

B. Fill in the blanks. Compare your answers with your classmates' answers.

Options	Coustumes	Cat	thumbnails	fill	

- 1. Cat is the default sprite in Scratch.
- 2. The Spirit list contains **thumbnails** of spirites.
- 3. Paint Editor, the **fill** tool fills color in an object bar holds options for the select.
- 4.In Paint Editor, the **option** bar holds options for the selected tool.
- 5.The constumes tab is clicked to view the available **costumes** of a sprite.

C. State 'True' or 'False':-

1. Sprites can be deleted from the stage.	True
2. You cannot change the customes of spirites.	False
3.Text tool allows you to write text.	True
4. Using Undo button you can cancel your last performed action.	True
5. Shrink button enables you to shrink sprite or any other object.	True

D. Match the following: -

Column A	Column B	
1.	a. Text	(4)
2. [Ē]	b. Shrink	(1)
3.	c. Eraser	(5)
4. T	d. Select	(2)
5.	e. Stamp	(3)

E. Short answer questions:-

1. What is Scratch?

Ans:- Scratch is a programming language used to create interactive stories, animations, games, music and art.

2. State the role of a sprite in Scratch.

Ans:- A sprite is small graphic that performs according to your instructions.

3. What is a costume?

Ans:- A visual image of sprite is called a costume. Sprites can have multiple costumes. Costumes are used to create the illusion of movement

4. Write the use of the Paint Editor.

Ans:- The Paint Editor window holds many buttons and tools used to draw and edit sprites

5. Give names of any two tools of the Paint Editor.

Ans:- i. Paintbrush

ii. Line

- F. Long answers questions:-
 - 1. How do you add a new sprite? Describe the steps?
 - Ans:- 1. To add a new sprite or to change a sprite, follows these steps:
 - i. Click the Choose a sprite from library button present next to New Sprite heading.
 - ii. The sprite library opens up. Choose a category and a sprite of your choice. For example choose Butterfly1 in Animals category.
 - iii. Click OK to insert sprite on the stage.
 - 2. Distinguish between Grow and Strink tools.

Ans:- Shrink Button: i) Shrink Button enables you to shrink sprite or any other object.

ii)

Grow Button: i) Grow button enables you to grow the sprite or any other object.

- ii)
- 3. Write a note on the stage in Scratch.
- Ans:- A white area on the screen is called stage. It is the area where all of the action takes place.

 It holds a green flag and red stop. The green flag allows you to start your main programs and the red stop ends them. The stage is 480 units wide and 360 units tall. It is divided into an x-y grid. The middle of the stage has an x-coordinate of 0 and a y-coordinate of 0.
- 4. What is backdrop? Write the steps to add a new backdrops?
 - Ans:- The Background area of the stage is called Backdrop.

Steps to add new Backdrop:

- i. Select thumbnail of Stage 1 backdrop in Sprite List area.
- ii. Click the Choose a backdrop from library button present at bottom left corner of the screen.
- iii. The Backdrop Library appears. Select Nature category → underwater3 and click OK.


 Selected backdrop appears on the stage.
- 5.Describe any five tools of the Paint Editor toolbar?

Ans:- Five tools of Paint editor toolbar are:-

Tool	Tool Image	Description
Paintbrush	8	Draws freehand lines.
Line	1	Draws straight lines.
Rectangle		Draws a rectangle or square.
Ellipse	•	Draws an oval or circle.
Text	T	Allows you to write text.

Brain Teaser

> Complete the following crossword using the given clues:-



- 1. It cancels undo action.
- 2. It create a copy of an objects.
- 3.It rubs out part of an object or the complete object.
- 4. These are visual images of a sprite.
- 5. It grows the size of an object

CH-9 The Internet

> Keywords:	-
-------------	---

- 1. Internet A global network of interconnected computers.
- 2. Web page A hypertext document on the World Wide Web.
- 3. Home Page Introduction or first page of a website.
- 4. ARPANET Advanced Research Project Agency Network.
- 5. HTML Hypertext markup language, a language that is used to create web pages.

Exercise Corner

Tick (v) the correct op	tion. Cross -check your	answers with your classifiate.
1.A standard set of rules that co	omputer <mark>networks</mark> or network	devices follow when transmitting and
receiving data is called	485	
a. prototype	b. protocol	c. standards
2.The first version of the Intern	et was Known as	S F N
a. NSFnet	b. ARPANET	c. Intranet
3. URL stands for		
a. <u>Uniform Resource Locato</u>	<u>or</u>	
b. Unique Resource Locator		
c. Union Resource Locator		
4. Who provides an Internet conn	ection?	
a. <u>ISP</u>	b. IAS	c. IPS
5. Modem is the abbreviation of:		
a. Modulator-Demodulator		
b. Demodulator		
c. Modulator		
	*	

B. Fill in the blanks. Compare your answers with your classmates' answers:-

homepage	Internet	Tim Berners-Lee	TCP/IP	Web browser

1. The **internet** is a global network of interconnected computers.

- 2. The WWW was invented by **Tim Berners-Lee** in 1990.
- 3. A **web browser** is application that enables the users to locate and access the wed pages.
- 4. The **TCP/IP** protocol is needed for the working of the Internet.
- 5. The main or introductory page of a website is called the **home page**.

C. State 'True' or 'False' :-

1. The IP was invented by Tim Berners-Lee in 1990.	False
2. The WWW is governed by Hypertext Transfer Protocol.	True
3. To send an email, you must have an email address.	True
4. Google Chrome is a web browser.	True

D. Match the following columns: -

Column A	Column B	
1. HTTP	a. Web browser	4
2. Airtel	b. Internet Protocol	3
3. IP	c. Hypertext Transfer Protocol	1
4. Mozilla Firefox	d. Internet Service Provider	2

E. Short answer questions: -

1. What is Internet?

Ans:- The Internet is a global network of computer networks which spans across the world.

2. What is a protocol?

Ans:- A Protocol is a standard set of rules that computer network or network devices follow when transmitting and receiving data.

EKER D

3. Describe the WWW?

Ans:- The WWW is a subset of the Internet which contain huge amount of information in form of text, graphics, audio, video, etc. that can be accessed via Internet.

4. What is TCP/IP?

Ans:- When working on Internet TCP/IP is used to transfer data from one computer to another over the Internet.

5. What is URL?

Ans:- URL stands for Uniform Resource Locator. It refers to the unique address or location of a website.

F. Long answer questions:-

- 1. Describe the history of Inernet?
- Ans:- The history of the Internet began with the development of electronic computers in the

 1950s. Later in 1969, the Department of Defence of the United States of America set up a

 network ANSWER KEY 32 of computer called ARPANET. The network connected one

 computer in California with three in Utah.

This was the first step towards the creation of the Internet. NSFnet was developed in 1986.

- 2. Explain the term we browser. Also, write names of any five we browser?
- Ans:- A Web browser is a software application that enables the users to locate and access the web page. Browsers translate the basic HTML code that allow us to see images, text, videos and listen to audios. A web browser gets in contact with the web server and request for the information, the web server receives the information and display it in the browser.

 Some web browsers are: Microsoft Internet Explorer, Mozilla Firefox, Google Chrome, Safari, and Opera
- 3. Distinguished between a web page and a website?

Ans:-

Basis for Comparison	Web Page	Web Site
Basic	Web page is a part of website which comprises links to other web pages.	A website is a collection of interrelated web pages that provide information to the user.
Use	It is a content that is to be displayed on a website.	It is a place used to display the content.
Extension	The web page URL has an extension.	There is no extension used in the URL of a website.
Presented by	Multiple web pages can have the same name if they reside in different documents.	By a unique URL.
Address dependency	Web page address depends on website address.	Website address doesn't rely upon web page address.

4. How does data travel over the Internet? Describe.

Ans:- Modem is abbreviation for Modulator-Demodulator. It is used for data transfer from one computer network to another computer network through telephone lines. The computer network works in digital mode, while analog technology is used for carrying massages across phone lines.

Brain Teaser

Unscramble the following to form correct words:-

1. INEERNTT ----- INTERNET

2. APETRAN ----- ARPANET

3. WERRBBOSE ----- WEB BROWSER

4. HOAMPGE ----- HOMEPAGE

5. PROLOTCO ----- PROTOCOL

Worksheet - 4 (Based on chapters 7 to 9)

A. Unscramble the following LOGO commands an write use use of each:-

EARSPEEN - PEN ERASE - The PE primitive converts the turtle's pen into eraser.

2. ARPW - WRAP - The WRAP primitive allows the turtle to appear on the

other end of the screen, once the edge is reached.

3. REEATP - REPEAT - The REPEAT primitive allows us to give instruction in

one line instead of giving in multiple lines.

NFECE - FENCE - The FENCE primitive creates a fence around the screen

so that the turtle cannot go beyond the screen.

PNEPU - PENUP - The PU primitive lifts the turtle's pen up.

B. Write the use of following blocks of scratch. Also tick the category in which these blocks are present:-



C. Give names of any two web browsers:-

Sets the sprite's rotation style

1. Internet Explorer 2. Google Chrome

SA-2 EXTRA QUESTIONS

A. Fill in the blan	nks.
1	_ is an area in Scratch where you stack blocks to perform action on the Stage
2. From the	menu, Picture, Text Box, Clip Art, Chart etc. can be accessed.
3. Charles Babba	age developed a fully automatic computing device, the engine.
4 is	the technology used in printing the code at the bottom of bank cheques.
5	moves text from one position to another without creating a duplicate.
B. Give the full f	form.
1. DVD	PACKA THE STATE OF
	The state of the s
4. ARPANET	
5. HTTP	
C. State 'True' or	r 'False'.
1. A vertical blir	nking line is called pointer.
2. Linux is an op	
	rols all the operations done on a computer.
	ored in a computer in the form of 0's and 1's.
	verned by World Wide Web.
D. Define the foll	
1. Screensaver	io wang.
1. Beleengavel	
2. Taskbar	OF ALL
3. Digital Versat	tile Disc
4. Ribbon	The Salaran range of the Salar
5. LOGO	A D D D
E. Write the uses	s of following <mark>keyb</mark> oard s <mark>hortcu</mark> ts.
1. Ctrl + O	14 7 011
3. Ctrl + Z	
	THE RESERVE AND ADDRESS OF THE PERSON NAMED IN COLUMN TWO IS NOT THE PERSON NAMED IN COLUMN TO T
5. Ctrl + P	
	ollowing questions.
1. Write steps to	o set screensaver.

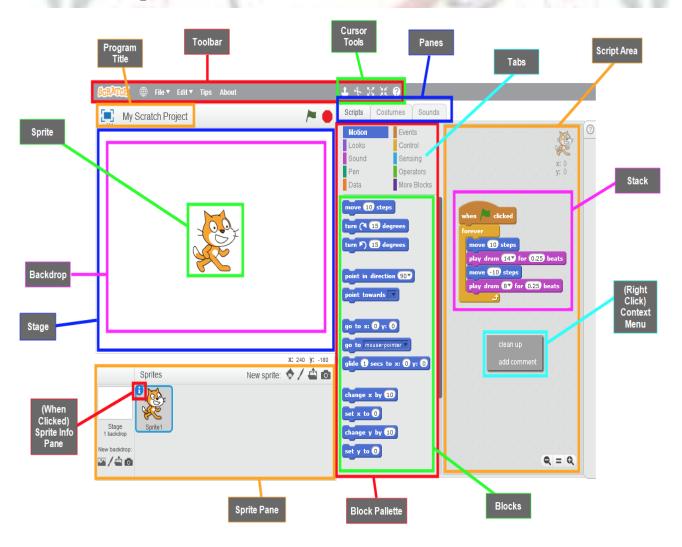
2. What is Auxiliary storage? Explain any two.

3. What is printer? Describe its types.

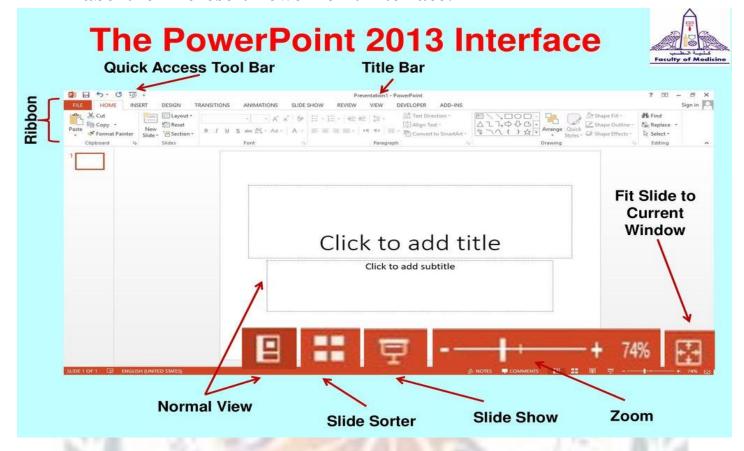
4. What is booting?

5. What is colouring primitives? Explain using examples.

> Label the picture of scratch interface: -



Label the Microsoft PowerPoint interface:



> Label the picture of Logo interface

